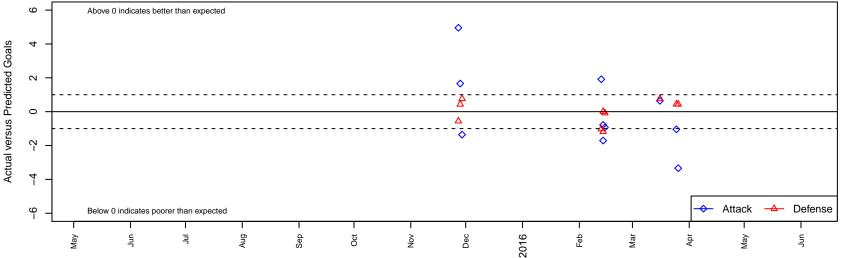
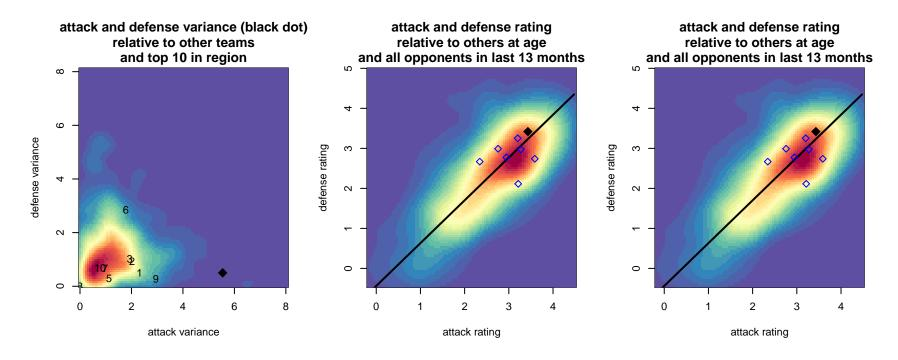
## **RSL Elite B99**

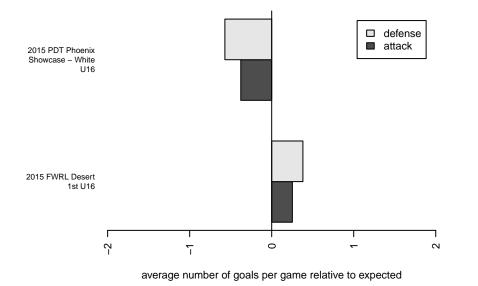
AZalt names used:Venues played:, AZRSLELITE152015 FWRL Desert 1st U16B99 total strength=1788REAL SALT LAKE – ARIZONA RSL ELITE 00 (2015 PDT Phoenix Showcase – White U16attack=30.93defense=30.53REAL SALT LAKE – ARIZONA RSL ELITE 00 (



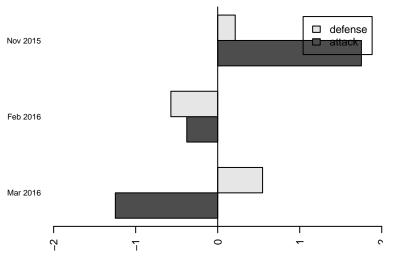




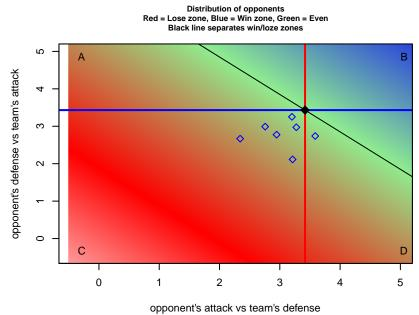
## Performance relative to 13 month average



Performance relative to 13 month average



average number of goals per game relative to expected



lot. A=Neither has attack advantage, B=Opponent has both attack and defense advantage, C=Opponent has both attack and defense disadvantage, D=Both have

date	home		away		venue	pred.home	pred.away
2016-03-26	RSL Elite B99	0	NSYSL Cobras B99	0	2015 FWRL Desert 1st U16	3.34	0.44
2016-03-25	Downtown LVSC 00 Academy B99	0	RSL Elite B99	1	2015 FWRL Desert 1st U16	0.44	2.04
2016-03-16	CCV Stars Black B99	0	RSL Elite B99	4	2015 FWRL Desert 1st U16	0.76	3.36
2016-02-15	NM Rush 00 Nike B99	1	RSL Elite B99	1	2015 PDT Phoenix Showcase – White U16	0.92	1.93
2016-02-14	Eastside FC Red B99	2	RSL Elite B99	1	2015 PDT Phoenix Showcase – White U16	0.82	1.78
2016-02-14	Pride SC 00 Predators B99	1	RSL Elite B99	0	2015 PDT Phoenix Showcase - White U16	1.00	1.71
2016-02-13	RSL Elite B99	4	Omaha FC Elite B99	2	2015 PDT Phoenix Showcase – White U16	2.09	0.97
2015–11–29	RSL Elite B99	2	CCV Stars Black B99	0	2015 FWRL Desert 1st U16	3.36	0.76
2015–11–28	NSYSL Cobras B99	0	RSL Elite B99	5	2015 FWRL Desert 1st U16	0.44	3.34
2015-11-27	RSL Elite B99	7	Downtown LVSC 00 Academy B99	1	2015 FWRL Desert 1st U16	2.04	0.44